

22-23 Climate Survey for Parents/Guardians

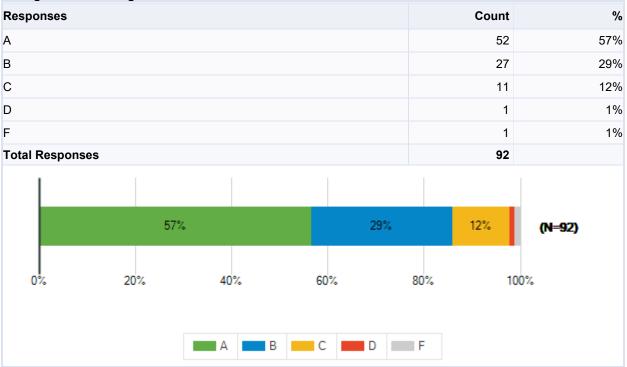
Survey Results

Bentley Elementary

Lamar Consolidated ISD February 1 - 22, 2023



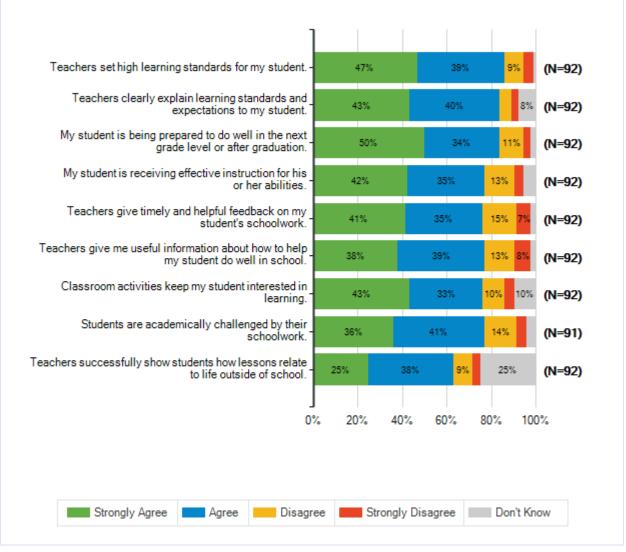
Students receive grades of A, B, C, D or F to report the quality of their work. What grade would you give the overall quality of the education at your student's school? On this scale, A represents outstanding, C is average and F is failing.



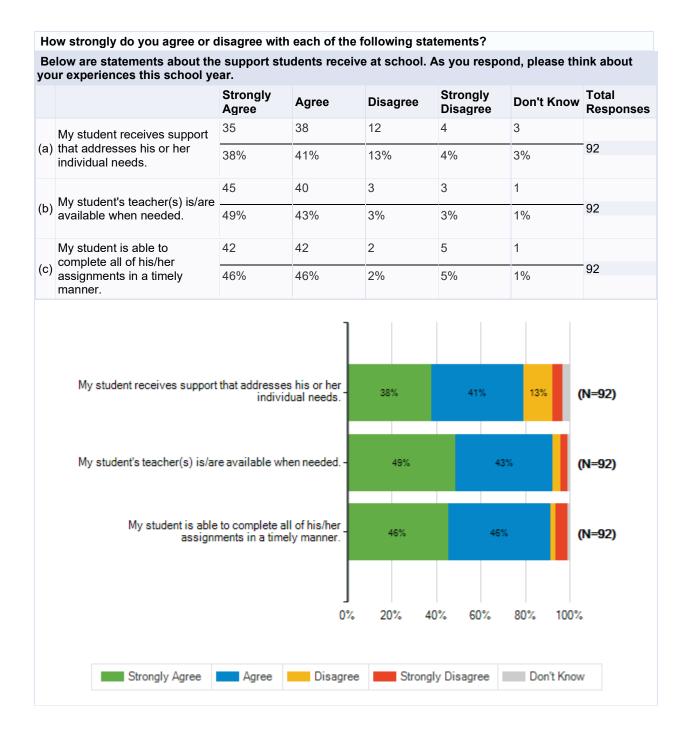
How strongly do you agree or disagree with each of the following statements?

Below are statements about the quality of education your student receives at this school. As you respond, please think about your experiences this school year.

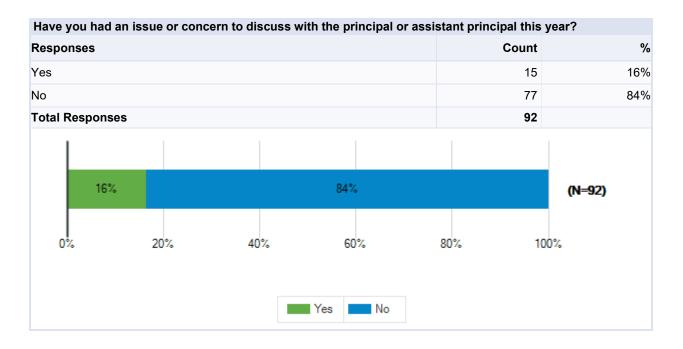
		Strongly Agree	Agree	Disagree	Strongly Disagree	Don't Know	Total Responses
	Teachers set high learning	43	36	8	4	1	
(a)	standards for my student.	47%	39%	9%	4%	1%	92
	Teachers clearly explain	40	37	5	3	7	
(b)	learning standards and expectations to my student.	43%	40%	5%	3%	8%	92
	My student is being prepared	46	31	10	3	2	
(c)	to do well in the next grade level or after graduation.	50%	34%	11%	3%	2%	92
	My student is receiving	39	32	12	4	5	
(d)	effective instruction for his or ner abilities.	42%	35%	13%	4%	5%	92
	Teachers give timely and	38	32	14	6	2	
(e)	helpful feedback on my student's schoolwork.	41%	35%	15%	7%	2%	92
	Teachers give me useful	35	36	12	7	2	
(f)	information about how to help my student do well in school.	38%	39%	13%	8%	2%	92
		40	30	9	4	9	
(g)	Classroom activities keep my student interested in learning.	43%	33%	10%	4%	10%	92
	Students are academically	33	37	13	4	4	
(h)	challenged by their schoolwork.	36%	41%	14%	4%	4%	91
	Teachers successfully show	23	35	8	3	23	
(i)	students how lessons relate to life outside of school.	25%	38%	9%	3%	25%	92



		Strongly Agree	Agree	Disagree	Strongly Disagree	Don't Know	Total Responses
	There is a teacher, counselor, or other staff member to	43	39	3	5	2	
(a)	whom my student can go to for help with a school problem.	47%	42%	3%	5%	2%	92
	There is a teacher, counselor, or other staff member to	37	39	2	6	8	
(b)	whom my student can go to for help with a personal problem.	my student can go to p with a personal 40% 42%		2%	7%	9%	92
	Students receive the support they need to prepare for the	38	32	8	4	9	
(c)	next grade level/life after high school.	42%	35%	9%	4%	10%	91
	This school offers students a	19	34	15	6	18	
(d)	variety of extracurricular activities.	21%	37%	16%	7%	20%	92
	There is a teacher, counse to whom my student can go	to for help w	ith a school - problem.	47%	42%	(N=92)
	There is a teacher, counse to whom my student can go to		taff member a personal -	40%	42%	7% 9% (N=92)
			problem.				
	Students receive the suppor the next grade le	t they need to evel/life after h	prepare for high school.	42%	35%	<mark>9%</mark> 10% (N=91)
	This school o	ffers students extracurricul		21% 3	7% 16%	7% 20% (N=92)
			0%	20% 4	0% 60%	80% 100%	•



		Strongly Agree	Agree	Disagree	Strongly Disagree	Don't Know	Total Responses
	The principal and assistant principal(s) make decisions	43	39	4	5	1	
a)	that are in the best interests of all students.	47%	42%	4%	5%	1%	92
	The principal and assistant principal(s) clearly	44	30	6	4	8	
))	communicate the school's goals for the upcoming school year.	48%	33%	7%	4%	9%	92
	The principal and assistant principal(s) are visible on	42	27	2	3	18	
)	campus throughout the school day.	46%	29%	2%	3%	20%	92
	The principal and assistant	45	29	1	4	12	
I)	principal(s) are visible at school events.	49%	32%	1%	4%	13%	91
	decisions that are		students.	47%	42%		N=92)
	The principal and ass communicate the school	istant princip	al(s) clearly	48%	33%		N=92)
			school year.				(1 32)
	The principal and assista on campus th	ent principal (s proughout the) are visible school day.	46%	29%	20% (N=92)
	The principal and assista) are visible hool events.	49%	32%	13% (N=91)
			ſ				
			0%	20% 4	40% 60%	80% 100%	

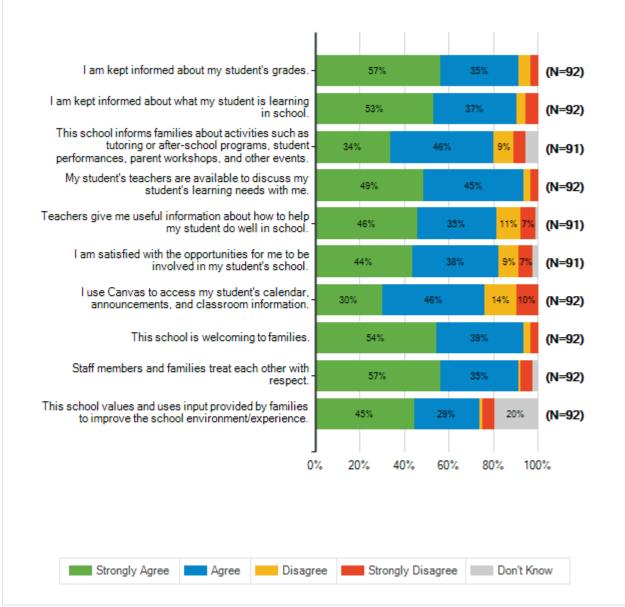


	Strongly Agree	Agree	Disagree	Strongly Disagree	Don't Know	Total Responses
	6	5	0	3	1	
he or she was available to talk to you.	40%	33%	0%	20%	7%	15
he or she was courteous	6	4	1	3	1	
and listened to your concerns.	40%	27%	7%	20%	7%	15
he or she responded to	6	4	1	3	1	
your concerns in a professional manner.	40%	27%	7%	20%	7%	15
he or she resolved your	6	3	1	4	1	
concerns.	40%	20%	7%	27%	7%	15
						n-13)
he or she wa	as available to	o talk to you	40%	33%	20% 7% (N=15)
he or she was court	eous and list	ened to your _ concerns.	40%	27% 79	6 20% 7% (N=15)
ha ar aha raanan	dad ta yaur a	anaarna in a				
ne or sne respon	professio	onal manner.	40%	27% 79	6 20% 7% (N=15)
he or she	e resolved yo	ur concerns	40%	20% 7%	27% 7% (N=15)
		ل %0	20% 4	40% 60%	80% 100%	
	he or she was courteous and listened to your concerns. he or she responded to your concerns in a professional manner. he or she resolved your concerns. he or she was court he or she was court he or she respon	Agree he or she was available to talk to you. 6 he or she was courteous and listened to your concerns. 6 he or she responded to your concerns in a professional manner. 6 he or she resolved your concerns. 10% he or she was available to under the unde	Agree Agree Agree he or she was available to talk to you. 6 5 he or she was courteous and listened to your concerns. 6 4 he or she responded to your concerns in a professional manner. 6 4 he or she resolved your concerns. 6 3 he or she was available to talk to you. 20% he or she was courteous and listened to your concerns. he or she resolved your concerns in a professional manner. he or she was courteous and listened to your concerns. he or she resolved your concerns. he or she resolved to your concerns in a professional manner. he or she resolved your concerns in a professional manner.	Agree Agree Agree Disagree he or she was available to talk to you. 6 5 0 he or she was courteous and listened to your concerns. 6 4 1 he or she responded to your concerns in a professional manner. 6 4 1 he or she resolved your concerns. 6 4 1 he or she resolved your concerns. 6 3 1 he or she resolved your concerns. 6 3 1 he or she was available to talk to you. 40% 40% he or she was courteous and listened to your concerns. 40% 40% he or she responded to your concerns in a professional manner. 40% he or she was courteous and listened to your concerns. 40%	AgreeAgreeDisagreeDisagreei he or she was available to talk to you.6503i he or she was courteous and listened to your concerns.6413i he or she responded to your concerns in a professional manner.6413i he or she resolved your concerns.6314i he or she resolved your concerns.6314i he or she was available to talk to you.7%27%7%i he or she was courteous and listened to your concerns.40%20%7%23%i he or she was courteous and listened to your concerns.40%27%7i he or she responded to your concerns in a professional manner.40%27%7i he or she was courteous and listened to your concerns.40%27%7i he or she responded to your concerns in a professional manner.40%27%7i he or she responded to your concerns.40%27%7i he or she resolved your concerns.40%27%7i he or she resolved your concerns.40%20%7%	AgreeAgreeDisagreeDisagreeDisagree he or she was available to talk to you.65031 he or she was courteous and listened to your concerns.64131 he or she responded to your concerns in a professional manner.64131 he or she responded to your concerns.64131 he or she resolved your concerns.63141 he or she resolved your concerns.63141 he or she resolved your concerns.63141 he or she was available to talk to you.40%27%7%20%7% he or she was courteous and listened to your concerns.40%27%7%20%7% he or she resolved your concerns in a professional manner.40%27%7%20%7% he or she resolved to your concerns in a professional manner.40%27%7%20%7% he or she resolved to your concerns in a professional manner.40%27%7%20%7%7% he or she resolved your concerns.40%20%7%27%7%20%7%1 he or she resolved your concerns.40%20%7%20%7%1 he or she resolved your concerns.40%20%7%27%7%1

How strongly do you agree or disagree with each of the following statements?

Below are statements about the relationship between you and your student's school. As you respond, please think about your experiences this school year.

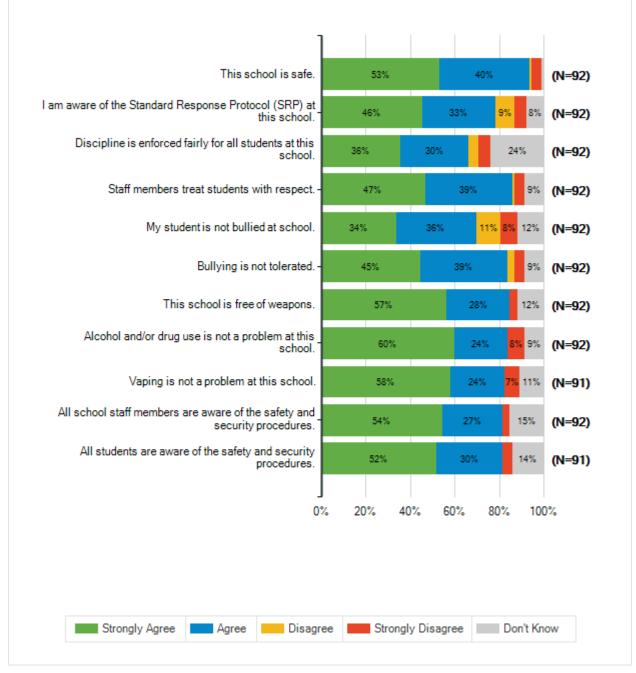
		Strongly Agree	Agree	Disagree	Strongly Disagree	Don't Know	Total Responses
	I am loop tinformed about my	52	32	5	3	0	
(a)	I am kept informed about my student's grades.	57%	35%	5%	3%	0%	92
	I am kept informed about	49	34	4	5	0	
(b)	what my student is learning in school.	53%	37%	4%	5%	0%	92
	This school informs families about activities such as tutoring or after school	31	42	8	5	5	
(c)	tutoring or after-school programs, student performances, parent workshops, and other events	34%	46%	9%	5%	5%	91
	My student's teachers are	45	41	3	3	0	
(d)	available to discuss my student's learning needs with me.	49%	45%	3%	3%	0%	92
	Teachers give me useful	42	32	10	6	1	
(e)	information about how to help my student do well in school.	46%	35%	11%	7%	1%	91
	I am satisfied with the	40	35	8	6	2	
(f)	opportunities for me to be involved in my student's school.	44%	38%	9%	7%	2%	91
	I use Canvas to access my	28	42	13	9	0	
(g)	student's calendar, announcements, and classroom information.	30%	46%	14%	10%	0%	92
	This sub-sub-surface in a to	50	36	3	3	0	
(h)	This school is welcoming to families.	54%	39%	3%	3%	0%	92
		52	32	1	5	2	
(i)	Staff members and families treat each other with respect.	57%	35%	1%	5%	2%	92
	This school values and uses input provided by families to	41	27	1	5	18	
(j)	improve the school environment/experience.	45%	29%	1%	5%	20%	92



How strongly do you agree or disagree with each of the following statements?

Below are statements related to safety and behavior. As you respond, please think about your experiences this school year.

		Strongly Agree	Agree	Disagree	Strongly Disagree	Don't Know	Total Responses
		49	37	1	4	1	
(a)	This school is safe.	53%	40%	1%	4%	1%	92
	I am aware of the Standard	42	30	8	5	7	
(b)	Response Protocol (SRP) at this school.	46%	33%	9%	5%	8%	92
		33	28	4	5	22	
(c)	Discipline is enforced fairly for all students at this school.	36%	30%	4%	5%	24%	92
	Staff mambara traat atudanta	43	36	1	4	8	
(d)	Staff members treat students with respect.	47%	39%	1%	4%	9%	92
	My atudant is not bullied at	31	33	10	7	11	
(e)	Ay student is not bullied at school.	34%	36%	11%	8%	12%	92
		41	36	3	4	8	
(f)	Bullying is not tolerated.	45%	39%	3%	4%	9%	92
	This school is free of	52	26	0	3	11	
(g)	weapons.	57%	28%	0%	3%	12%	92
	Alcohol and/or drug use is not	55	22	0	7	8	
(h)	a problem at this school.	60%	24%	0%	8%	9%	92
	Vaping is not a problem at	53	22	0	6	10	
(i)	this school.	58%	24%	0%	7%	11%	91
	All school staff members are	50	25	0	3	14	
(j)	aware of the safety and security procedures.	54%	27%	0%	3%	15%	92
	All students are aware of the	47	27	0	4	13	
(k)	safety and security procedures.	52%	30%	0%	4%	14%	91



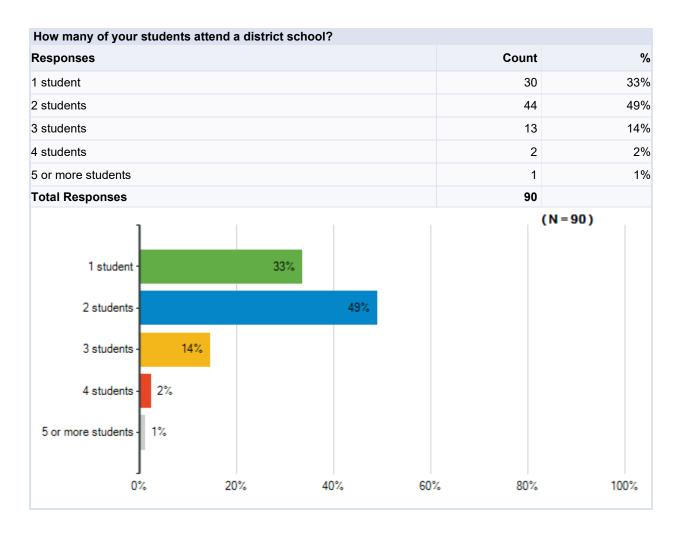
		Strongly Agree	Agree	Disagree	Strongly Disagree	Don't Know	Total Responses
		57	28	2	3	2	
a)	My student's school is clean.	62%	30%	2%	3%	2%	92
	My student has the resources	51	33	2	4	2	
b)	My student has the resources needed for classes.	55%	36%	2%	4%	2%	92
	My student's school is well- maintained, with working air	59	26	0	4	3	
c)	conditioning and heat, adequate lighting, and well- kept grounds.	64%	28%	0%	4%	3%	92
	My	student's sch	ool is clean	62%		30%	(N=92)
	My student has the resou	irces needed	for classes	55%		36%	(N=92)
	My student's school is well- air conditioning and he	at, adequate		64%		28%	(N=92)

Culture and ClimateThinking about Bentley Elementary , how strongly do you agree or disagree with each of the following statements?

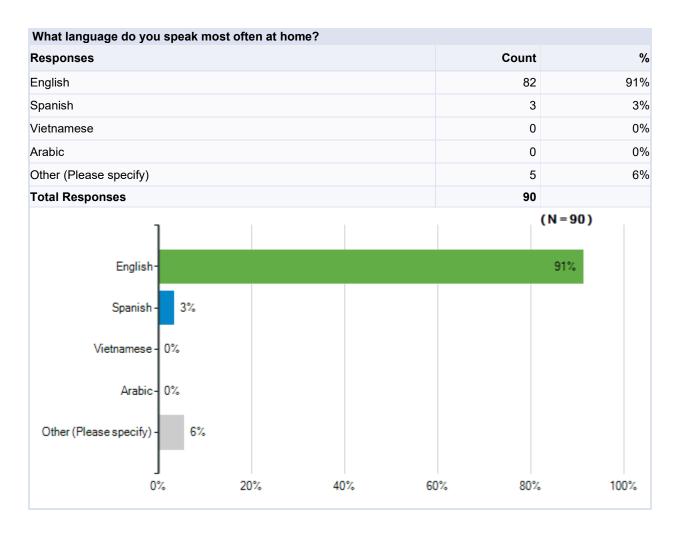
Culture and ClimateThinking about Bentley Elementary , how strongly do you agree or disagree with each of the following statements?

		Strongly Agree	Agree	Disagree	Strongly Disagree	Don't Know	Total Responses
	School leaders and staff at my student's school are	50	32	2	3	4	
(a)	welcoming to families of all cultures.	55%	35%	2%	3%	4%	91
	School leaders and staff at my student's school are	49	30	3	3	6	
(b)	welcoming to families of all economic backgrounds.	54%	33%	3%	3%	7%	91
	School leaders and staff at my student's school are	46	35	2	3	6	
(c)	welcoming to families of all races/ethnicities.	50%	38%	2%	3%	7%	92
	School leaders and staff at my student's school are	48	34	0	3	7	
(d)	welcoming to families of all religions.	52%	37%	0%	3%	8%	92
	School leaders and staff at my student's school are	43	34	0	3	12	
(e)	welcoming to families who speak languages other than English.	47%	37%	0%	3%	13%	92
	School leaders and staff a welcoming	t my student's to families of a	school are _ Il cultures.	55%	35	^{1%}	(N=91)
	School leaders and staff a welcoming	t my student's to families of a	school are Il cultures.	55%	35	9%	(N=91)
	School leaders and staff a welcoming to families of al	at my student's : I economic bac	school are kgrounds.	54%	331	6 7% ((N=91)
	School leaders and staff a welcoming to famili	et my student's es of all races/e	school are ethnicities.	50%	38%	7%	(N=92)
	School leaders and staff a welcoming	t my student's to families of al	school are I religions.	52%	37	% 8%	(N=92)
	School leaders and staff a welcoming to families who sp	it my student's eak languages	school are other than - English.	47%	37%	13%	(N=92)
			0%	20% 4	0% 60%	80% 100%	, 5
	Strongly Agree	Agree	Disagree	e Strong	ly Disagree	Don't Knov	v

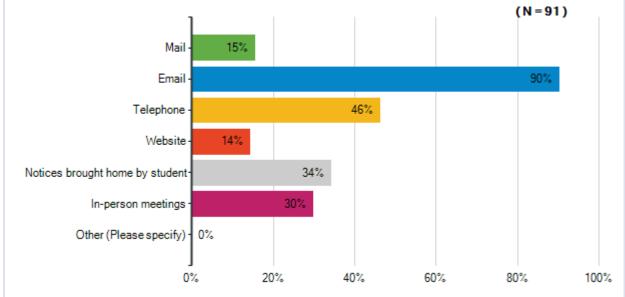
Responses	Count	%
Pre-Kindergarten	1	1%
Kindergarten	8	9%
Grade 1	13	14%
Grade 2	16	18%
Grade 3	7	8%
Grade 4	18	20%
Grade 5	27	30%
Grade 6	0	0%
Grade 7	0	0%
Grade 8	0	0%
Grade 9	0	0%
Grade 10	0	0%
Grade 11	0	0%
Grade 12	0	0%
Total Responses	90	
Pre-Kindergarten Kindergarten Grade 1 - 14% Grade 2 - 18% Grade 3 - 8% Grade 4 - 20% Grade 5 - 30% Grade 5 - 30% Grade 6 - 0% Grade 7 - 0% Grade 8 - 0% Grade 9 - 0% Grade 10 - 0%		l = 90)
Grade 11 - 0% Grade 12 - 0%		



 Does your student receive any of t	the following services at this	school?		
		Yes	No	Total Responses
		7	83	
a) Special Education		8%	92%	90
		7	82	
b) English Language Learner		8%	92%	89
		12	78	
c) Gifted Education		13%	87%	90
		10	80	
d) Disability Accommodations (504	Plan)	11%	89%	90
		32 /8		(14=90)
	Special Education-8%	92%		(N=90)
Engl	ish Language Learner - 8%	92%		(N=89)
	Gifted Education - 13%	87%		(N=90)
		0,10		(11-30)
Disability Accon	nmodations (504 Plan) - 11%	89%		(N=90)
	J 0% 20%	60% G0%	80% 1	00%



What are the best ways for the school to communicate with you about	your student's edu	ication?
Responses	Count	%
Mail	14	15%
Email	82	90%
Telephone	42	46%
Website	13	14%
Notices brought home by student	31	34%
In-person meetings	27	30%
Other (Please specify)	0	0%
Total Unique Responses	91	
Total Responses	209	



Note: Multiple answers per participant possible. Percentages added may exceed 100 since a participant may select more than one answer for this question.

How did you learn about this survey? Responses			Count	9
Email			76	84%
District All-Call system (Skylert)			1	19
District website			6	7%
Facebook			1	19
Twitter			0	0%
Notice brought home by student			6	7%
From another parent			0	0%
From a District employee		0	0%	
Local news media (TV, radio, newspaper, website)			0	0%
Other (Please specify)			1	1%
Total Responses			91	
1	1	1	(N=91)
Email -				84%
District All-Call system (Skylert) - 1%				
District website-7%				
Facebook- 1%				
Twitter-0%				
Notice brought home by student-				
From another parent - 0%				
From a District employee- 0%				
Local news media (TV, radio, newspaper, website) - 0%				
Other (Plana and 14)				
Other (Please specify) - 1%				